## Value Creation Process

### Aichi Steel's Business Environment



Accelerating decarbonization



Automobile industry transition Dwindling workforce



Development of digital transformation technologies Biodiversity



Pandemic response

Resource recycling

Three Management Guidelines to Realize Vision 2030



Contribution to a sustainable global environment

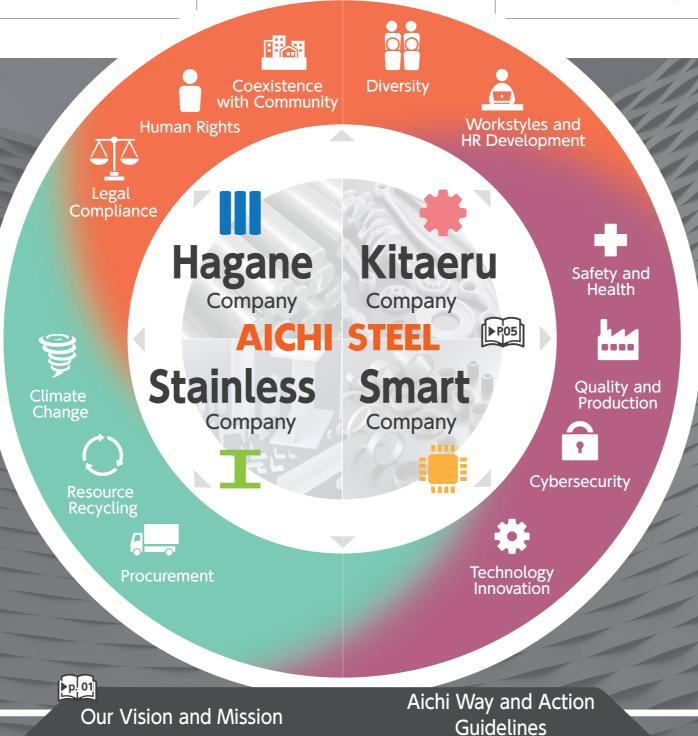


((Creation of a prosperous society through business reform



**Employee happiness and** corporate development

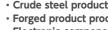




**Corporate Governance** 

# **Human Capital** · Employee turnover • Engagement evaluation (out of 5)





1.045.000 t Forged product production 266,000 t Electronic component

36,900,000 sets

**1.2**%

54

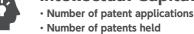
3.4 pts

### **Natural Capital**

· CO<sub>2</sub> emissions 631,000 t · Byproduct recycling rate 99.2%



**Intellectual Capital** 



 Number of patents held 481



#### Social and Relationship Capital · Green Procurement Guidelines

Number of visitors on factory tours



#### **Financial Capital** · Operating cash flow

5.2 billion yen Total value and ratio of dividends 590 million yen (54.3%)

\* All figures are accurate as of March 31, 2022



13 |